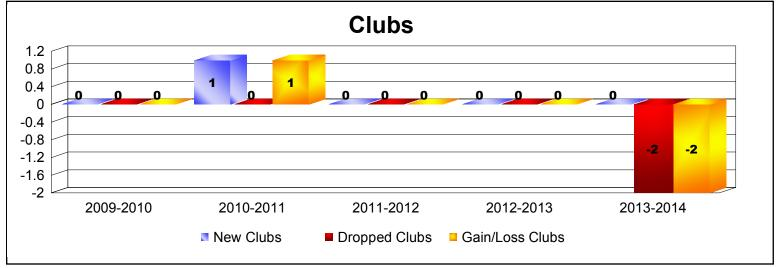
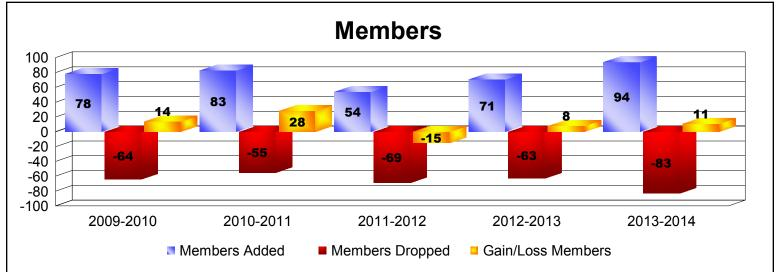
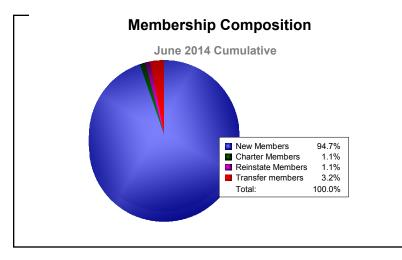
District T 3

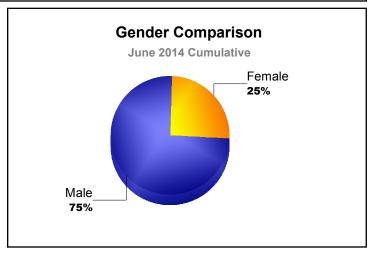
As of June 2014 Cumulative

Year	New Clubs	Dropped Clubs	Gain/ Loss Clubs	New Members	Charter Members	Reinstate Members	Transfer Members	Total Member Added	Total Members Dropped	Gain/ Loss Members
2009-2010	0	0	0	53	0	25	0	78	-64	14
2010-2011	1	0	1	58	22	3	0	83	-55	28
2011-2012	0	0	0	53	0	0	1	54	-69	-15
2012-2013	0	0	0	65	0	4	2	71	-63	8
2013-2014	0	-2	-2	89	1	1	3	94	-83	11
Average	0	0	0	64	5	7	1	76	-67	9









MBR0065 Page 1 of 1 9/2/2014 12:32:44PM